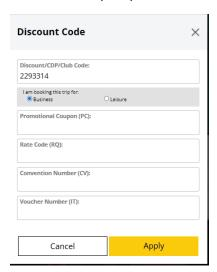


Online Booking Instructions The Hertz Corporation

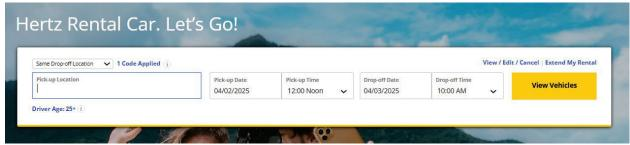
- 1. Log on to your Hertz Gold Plus Account at www.hertz.com. If you do not have a Gold Plus account, please go to https://www.hertz.com/us/en/enrollment.
- 2. On hertz.com, click on "add a discount code" on top of Pickup location.



3. Add discount code/CDP/Club code: 2293314. Select Business and Apply.

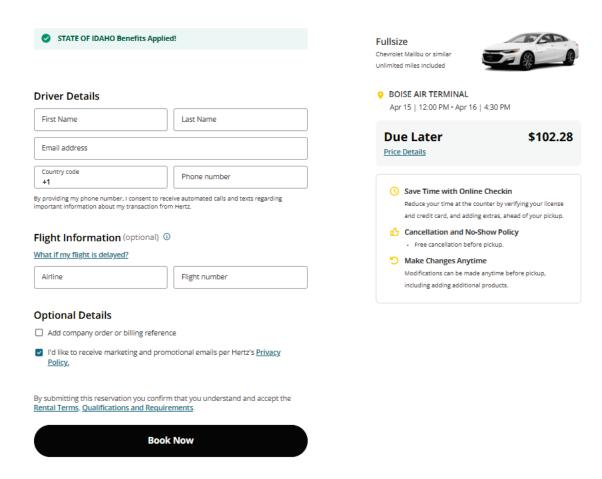


4. Fill out the booking information.



- 4. Select a vehicle of your choice on the "Choose a Car" page.
- 5. If you need additional services, chose extras with your rental. However, when booked as business, there will be preselected insurance. Do not unclick what has already been selected.
- 6. On the "review and book" page fill in the necessary information.

Checkout



7. Click "Book now" when done. A confirmation email will be sent to you.

Thank you for choosing Hertz!

Hertz, Lets Go!